Diocese of Leicester Net Zero Carbon Action Plan

Definition of Net Zero Carbon

The Church of England defines Net Zero Carbon as the reduction as far as possible of all in-scope carbon emissions (from the oil, gas and electricity we use in our buildings and petrol and diesel transport) and the removal of an equivalent amount of carbon from the atmosphere for the remaining in-scope emissions by use of accredited offsetting schemes.

Introduction

Initial Cost Estimate

As an initial cost estimate, the total cost of this programme for the Diocese of Leicester is estimated at approximately **£31m**, of which **£30m** will require the diocese to seek funding sources and **£1.2m** is identified as likely to be spent on schools and paid for by UK Government grants. This estimate includes Capacity Building costs of approximately **£1.9m**, 3% annual inflation, 10% Project Management, and 20% VAT. This is a high level estimate, and it will need to be developed into a more accurate Cost Plan, as Heat Decarbonisation Plans, quotations and spending plans are produced.

Carbon Baseline

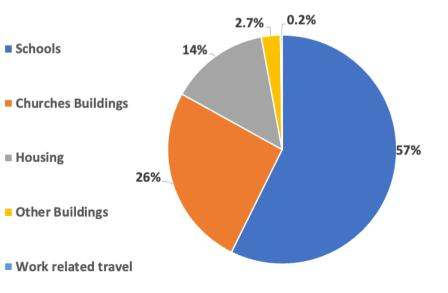
The pie chart to the right shows our 2021 starting point baseline from which decarbonisation savings will be measured – **8,600 tCO₂e** (tonnes of Carbon Dioxide equivalent).

The annual carbon emissions data (the results of the EFT / Energy Footprint Tool issued by the National Church) is expected to be issued at the end of each calendar year.

Over a half of our baseline emissions came from schools (57%), just over a quarter (26%) from church buildings (including church halls) and just over an eighth (14%) from clergy housing. However, much of this information is based on estimates. For example, only about an eighth of PCCs and three-quarters of schools provided their energy usage. Housing data is 100% estimated (refer to Appendix 2).

The accuracy of our annual emissions data should improve as we work to achieve higher EFT response rates and better estimates and an early priority will be to gather more complete information.

2021 Diocesan Carbon Baseline – 8,600 tonnes



When General Synod adopted a commitment to the ambition of achieving net zero carbon by 2030, it was clear that it would be very challenging - and expensive. However, the significant changes in global weather events in recent years have underlined the urgency of tackling the amount of carbon we produce, and showing leadership in what we are doing about it. It is right that the Church of England should take a lead in this.

This Action Plan takes a positive approach to working towards this ambition. It focusses on the processes, actions, resources and funding that will be required to make significant yearly progress towards achieving the target. It does not analyse or comment on whether the target is achievable. Nor could it, given that the availability of resources and funding is unknown at present and given the significant dependence on the energy market, advances in technology, availability of qualified trades to undertake the works and the national grid etc.

This plan sets out how the diocese can work towards implementing the <u>Church of England Routemap to Net Zero Carbon by 2030</u>. We will simply refer to this as the Routemap.

The Routemap commitment seeks an ambition for each diocese to reduce at least 90% of their carbon emissions compared to their baseline by 2030. A maximum of the remaining 10% will then be offset from 2030 onwards (N.B. carbon offsetting should not be regarded as a panacea). This summary works through each contribution to our carbon footprint from highest to lowest proportions.

This plan sets out how the diocese of Leicester might achieve this goal.

Benefits

Aside from the global environmental benefits of reducing carbon emissions, there are a number of potential benefits to diocesan stakeholders that come from reducing carbon emissions and burning fuels on site. These include:

Lower costs for heating, lighting and operating our buildings (leading to better financial security and budget for core activities); better air quality in and around buildings; more comfortable, welcoming and productive spaces; optimised use of spaces and buildings; potential revenue from renting heated spaces; additional interest in mission by those inspired by the Net Zero ambitions of the diocese; wider influence on society to act on sustainability.

Technologies and Interventions

This plan encourages the use of the Energy Hierarchy and Fabric First principles. Below is a list of (inexhaustive) interventions or technologies that could form the basis for energy efficiency or renewable projects, depending on existing conditions, and building operation:

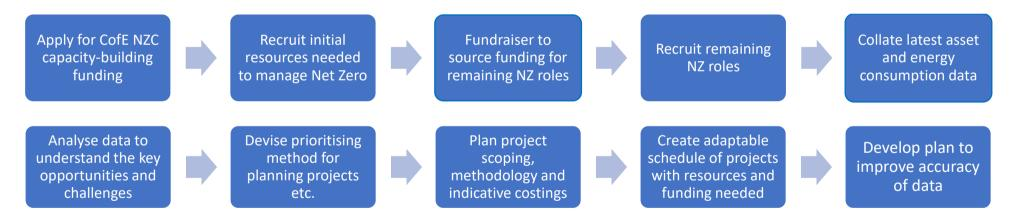
- Behavioural Change (low-investment)
- Building envelope fabric improvement (keeping heat in) insulation and draft proofing, including windows/doors, roof, wall and floor insulation
- Pipework insulation
- Lighting technology upgrades to LED, and lighting controls

- Decarbonisation of heating and DHW (Domestic Hot Water) systems to Heap Pumps (Air, Ground or Water)
- Electronification of heating to Radiant or Direct Electrical Heating
- DHW storage systems
- Building Services controls (e.g. BMS/Building Management Systems) or Smart Controls
- Solar Photovoltaic (PV) and battery storage systems
- Water reduction measures (particularly DHW)

Outline approach

This section provides a broad overview of the two key phases of the programme. These phases may overlap to some extent.

Programme Set-Up



Key Activities	Owner	'23	'24	'25	'2 6	'27	'28	'29	' 30
Apply for Church of England Net Zero Carbon capacity-building funding	Net Zero Lead	*							
Recruit initial resources needed to manage Net Zero	Managers		*						
Fundraiser to source funding for remaining NZ roles	Net Zero Lead		*	*					
Recruit remaining NZ roles	Net Zero Lead			*					
Collate latest asset and energy consumption data (as accurately as possible)	NZ staff		*	*					

Key Activities	Owner	'23	'24	' 25	'2 6	' 27	'28	'2 9	' 30
Analyse data to understand the key opportunities and challenges	NZ staff		*	*	*				
Devise prioritising method for planning projects etc.	NZ staff		*	*	*	*			
Plan project scoping, methodology and indicative costings. Use a methodology that is repeatable and efficient wherever feasible.	NZ staff		*	*	*	*	*	*	
Create adaptable schedule of projects with resources and funding needed.	NZ staff			*	*	*	*	*	
Develop plan to improve the accuracy of data (e.g. Energy Footprint Tool)	NZ staff		*	*	*	*			

Programme Funding and Delivery



Key Activities	Owner	'24	'25	'2 6	' 27	'28	'2 9	' 30
Apply for project funding	NZ staff +	*	*	*	*	*	*	*
Deliver the projects/activities	NZ staff +	*	*	*	*	*	*	*
Communicate project successes	Comms	*	*	*	*	*	*	*
Regular reporting on progress to Net Zero Programme Manager and NZ Working Group	NZ staff	*	*	*	*	*	*	*
Annual lessons learned to improve the programme	NZ staff	*	*	*	*	*	*	*

Note: Applying for funding and delivery of projects will be a joint activity with NZ staff and the responsible body e.g. church, school etc.

Schools

Scope

The energy used by schools where the Diocesan Board of Education (DBE) has a significant degree of influence. Four Voluntary Aided (VA) schools and 57 Academies (7 Single Academy Trusts, the rest Multi Academy Trusts) are in the diocese emissions scope.

The remaining schools of the 97 total in the diocese are 36 Voluntary Controlled (VC) schools, are outside of the emissions scope.

Work-related travel including school trips are also within scope.

Notes

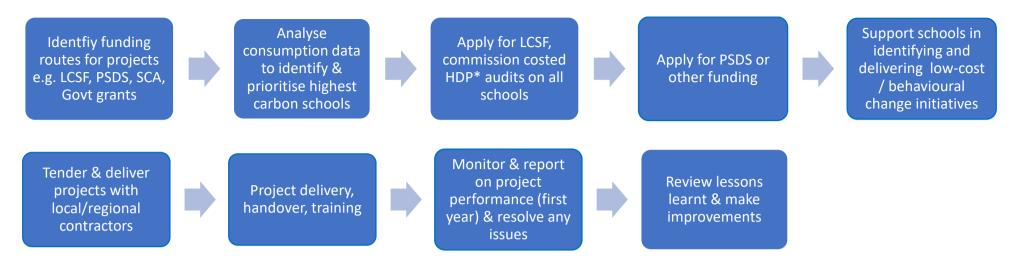
The Diocesan Board of Education (DBE) is directly responsible for the capital funding of the four VA schools and will prepare and bid for Government grant funding in 2024. In 2024, the Government is expected to announce the 2024 arrangements for the Salix Finance managed Low Carbon Skills Fund (LCSF) grant to pay for Heat Decarbonisation Plans, and the Public Sector Decarbonisation Scheme (PSDS) grants, to fund the majority of costs of public sector decarbonisation and energy efficiency projects. The LCSF and PSDS are the successors to the previous Salix Finance loans.

Academy schools and Academy Trusts are responsible for their own capital funding programmes and will therefore need to prepare and bid for Government funding themselves. The DBE will work proactively with Academies to seek to ensure that Net Zero plans are put in place and tracking their progress alongside the 4 VA schools. Other Church of England schools are out of scope such as Voluntary Controlled (VC) Schools and Academy Trusts where the Church of England is in a minority at member level. We will seek to influence these where possible but will not need to track progress here.

As of October 2023, the Education Department has a small team of three individuals and existing work has been reliant on public funding and annual School Conditions Allocations (SCA) funding; SCA was approximately £400,000. Energy projects have been undertaken on 'easy-wins' and 'low-hanging fruit' projects, as well as Attitudes, Behaviour and Culture enhancing initiatives. A local company called YMD Boon Ltd (Architects, Building Surveyors and Health & Safety Consultants) assist with projects.

Key Activities

Diocese of Leicester - Net Zero Carbon Action Plan – Approved by Diocesan Synod March 2024



*Heat Decarbonisation Plans, funded by Low Carbon Skills Fund (LCSF)

Key Activities	Owner	'24	'25	'2 6	'27	'28	' 29	' 30
Identify funding routes for projects e.g. LCSF, PSDS, SCA, Govt grants	DBE	*	*	*	*	*	*	*
Analyse consumption data to identify & prioritise highest carbon schools	DBE	*						
Apply for LCSF & commission costed Heat Decarbonisation Plans on all schools	DBE	*	*	*				
Apply for PSDS or other funding	DBE	*	*	*	*	*	*	*
Support schools to identify & deliver low-cost / behavioural change initiatives	DBE	*	*	*	*	*	*	*
Tender & deliver projects with local/regional contractors	DBE		*	*	*	*	*	*
Project Delivery, Handover, Training	DBE		*	*	*	*	*	*
Monitor & report on project performance (first year) & resolve any issues	DBE		*	*	*	*	*	*
Review Lessons Learnt & make improvements	DBE			*	*	*	*	*

Estimated costs and funding opportunities

Estimated costs and funding opportunities Estimated costs will be built up with the costed Heat Decarbonisation Plans as they are completed for each set of schools.

In the meantime, this plan assumes an average cost of £395,000 per school (including 3% inflation, 10% Project Management, 20% VAT), over 4 VA schools. This gives a total investment of 1.6m. Costs for Academy schools will be covered by the Academy Trusts.

It is estimated that 80% of these costs, or £1.3m, could come from the UK Government Low Carbon Skills Fund and Public Sector Decarbonisation Scheme grants.

Funding opportunities may come from the following areas:

- Public Sector Low Carbon Skills Fund (LCSF) grants, from the UK Government for Heat Decarbonisation Plans
- Public Sector Decarbonisation Scheme grants, from the UK Government for Heat Decarbonisation and Energy Efficiency Works (this can provide a grant for 80-87.5% of the project value)
- School Condition Allocations (SCA) grants for insulation / keeping heat in
- Devolved Formula Capital
- Engage with County and district/borough Councils regarding potential collaboration on funding and delivery of school decarbonisation projects

Options

- The competition for the regularly oversubscribed Government LCSF and PSDS funding is high and the application criteria, demanding. We should look to work with a consultancy with a successful track-record to help us to prepare for these difficult applications (a route taken by the Diocese of Guildford) to achieve early successes.
- There are national managed frameworks that provide end-to-end support, documentation and process for decarbonisation and these should be considered, against commissioning a consultancy with the relevant experience and track record in delivering decarbonisation projects. The most widely used public sector framework is Re:fit (<u>https://localpartnerships.org.uk/expertises/refit/</u>), co-owned by Local Partnerships and the Greater London Authority / Mayor or London. Re:fit supports the funding applications such as LCSF and PSDS.

Churches* and Church Halls

*or buildings currently used in worship

Scope

The scope includes the use of electricity, gas, oil, or other fuel for churches, church halls and ancillary buildings, non-parochial churches, BMOs and others if they have their own utility supplies.

Across the diocese, we have 306 churches/buildings currently used in worship, although a currently unknown number of church halls. Data on church halls will need to be collated by number and location.

Notes

In the diocese there is a wide variety in building size, type, age, fuels, building fabric, building services and usage patterns. There is a good data set available on the assets, with the last five years of utility costs available for almost all the parishes, making it possible to identify the largest 20% emitters.

As of October 2023, the Church Buildings Team CBT) is under resourced, with two individuals currently in the department, one of whom is only part-time on church buildings. A third post (currently vacant) is being advertised in Spring 2024. There is not sufficient capacity to help PCCs complete forms. There is a Specialist Heating Advisor on the DAC, but as this a voluntary role it is not reasonable to expect the advisor to undertake significant additional work.

The Routemap focuses efforts on the highest 20% of carbon emitters and also identifies that all buildings should move to LED lighting and green energy tariffs as soon as practical. Every Parochial Church Council (PCC) should be encouraged to develop plans to achieve this, with support and advice from the Diocesan Advisory Committee (DAC). No new oil boilers installed in churches after 2025 (contingent on government action to connect rural communities to the grid).

In the event that a PCC closes a church building, this would come out of the emissions scope and be deleted from the relevant year's emissions number.

Note: Some churches and church halls where there is low energy use may still be using oil or gas heating beyond 2030 until it is feasible to transfer over to electric heating. Three-phase power, required for Heat Pumps, would be an expensive installation in many locations.

A Parish Energy Advisory Team (PEAT) should be established to **guide parishes**¹ through their funding and project delivery in order to decarbonise. To resource this work adequately, it is planned that this team will be dedicated to Parishes and not assist with other areas of the diocese. In the first instance, this team will collate a comprehensive database of the buildings. The Routemap asks all churches to move to LED lighting and the top 20% of carbon emitters (typically the busy churches that are used during the week as well as Sundays) to develop and implement Net Zero plans which will include replacing oil or gas heating wherever economically and technically feasible.

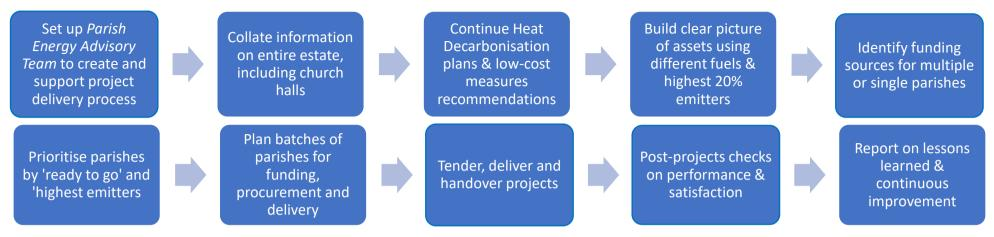
At contract renewal and by 2024, all churches (and cathedrals) will be encouraged to switch to 100% green electricity tariffs, through a national switch campaign (timing to be under review, depending on the stabilisation of the energy markets).

Projects will be prioritised on the top 20% of emitters and 'readiness to go'. Funding opportunities (including local fundraising) will be identified. The Parish Energy Advisory Team will guide the parishes through the project process in data collation, development of audits/proposals, project management, tendering, funding and contracting a supplier to deliver works. Training and behavioural change initiatives complement the projects.

8

¹ the PEAT will guide parishes, but not provide the type of advice where there is a Professional Indemnity risk. The PEAT will not design, tender or contract with suppliers directly; this will be the responsibility and the governance of each PCC.

Key Activities



Key Activities	Owner	' 24	' 25	'2 6	'27	'28	'2 9	' 30
Set up Parish Energy Advisory Team (PEAT) to create & support project delivery process	Prog Mgr		*					
Collate information on entire estate, including church halls	PEAT / CBT		*					
Continue Heat Decarbonisation plans & low-cost measures recommendations	PEAT / CBT		*	*	*	*		
Build clear picture of assets using different fuels for heat: electricity, 3-Phase electricity	PEAT / CBT		*					
supply, oil and gas								
Identify funding sources for multiple or single parishes	PEAT		*	*	*	*	*	*
Prioritise parishes by 'ready to go' and 'highest emitters'	PEAT		*					
Plan batches of parishes for funding, procurement and delivery			*	*	*	*	*	*
Tender, deliver and handover projects	PEAT		*	*	*	*	*	*
Post-projects checks on performance & satisfaction	PEAT		*	*	*	*	*	*
Report on lessons learned & continuous improvement	PEAT		*	*	*	*	*	*

Estimated costs and funding opportunities

This plan assumes an estimate 2024 base cost of £30,000 per church (£45,000 per church after applying 3% inflation, 10% Project Management, and 20% VAT annually), over 306 buildings currently used in worship. This gives a total investment of £14m.

This is based on research into case studies and estimating that a small Heat Pump installation may cost around £20-30k (assuming that most churches will not be suitable for heat pumps).

Funding opportunities may come from the following areas:

- NCI (National Church Institutions) funding
- Grant applications made through the diocese for national or other funding
- PCC funds or Local donation fundraising

Cathedral Estate

Scope

The energy used by all buildings in the Cathedral estate. This includes our Cathedral and its new extension, the Dean's Parlour and three houses.

Background

The Cathedral is currently undergoing a major refurbishment with many new energy efficient features: new LED lighting with control sensors, a new underfloor gas heating system (3 boilers), Green gas and electricity purchased. Systems are controlled by tablet using software Quantum Vue. This is due to be completed in late-November 2023. The new extension is being built to Passivhaus standards and will open in the summer of 2024.

A next step we will consider is installing PV on the Cathedral roof.

Following the completion of these projects, we will look commission a free QODA study in Autumn 2024.

Our three houses, managed by the Property Department, need extensive refurbishment and energy retrofit and solar PV is being currently being considered.

Key Activities

Completion of all Cathedal projects summer 2024

Commission QODA report on Cathedral estate (including houses)

Consider QODA recommendations for further energy efficiency, generation and decarbonisation

Estimated costs & funding opportunities

No estimate required as the works are being funded mostly by already-awarded Lottery Heritage funding.

Clergy Housing

Scope

The energy use of the 157 properties (approximately 35 are rentals) currently managed by the diocese, which are mainly 4 bedroom properties (with some 3 and 5 bedroom) of a wide variation of property characteristics. Twenty four properties are pre-1920s Victorian or Edwardian, with solid walls. In scope are four properties owned by the Cathedral, which are managed by the Property Department.

Note: the Routemap targets are based on EPC grades, not actual usage.

Notes

The Department commissions Quinquennial Inspections (QI) every five years and there is up to 60 EPCs left to complete before 2025.

The Department has just sold three properties (as of October 2023) and is continuing to sell where there is no longer a need for a property. The department is occupied with rolling maintenance and repair work dealing with necessary improvement and preventative maintenance. The focus is on draft proofing, fabric

insulation (mainly loft insulation and double glazing), installing EV chargers where required. As a policy, no wood burners are being installed. The Department tries to do as much as the budget allows during interregnum.

There is a list of contractors, however, it is difficult to get commitment due to lack of contractor resources. The Property Department team are also stretched and have no capacity to deliver an accelerated Net Zero programme of works.

Key Activities



Key Activities	Owner	'24	' 25	'2 6	' 27	'28	'2 9	' 30
Commission benchmarking of stock to develop works scope and budget cost	Property		*					
Do initial pilots (3-5 properties across types) and learn lessons from these and national	Property		*					
projects								
Develop estimate programme	Property		*	*	*	*	*	*
Make Energy Efficiency a consideration on all properties we purchase	Property	*	*	*	*	*	*	*
Tender phases of work packages to qualified contractor list(s)	Property		*	*	*	*	*	*

Estimated costs and funding opportunities

This plan assumes an estimate 2024 base cost of £50,000 per house (£75,000 per house after applying 3% inflation, 10% Project Management, and 20% VAT annually), over 157 houses. This gives a total investment of £12m.

Funding opportunities may come from the following areas:

- NCI (National Church Institutions) funding
- Charity funding for a consultant to benchmark the current stock, provide advice on priorities and budget costs.

- Diocesan funds although these are extremely limited
- The Marshall's Charity
- <u>UK Government grants for domestic properties</u>

Proceeds of property sales currently do not go into the department budget for property improvements.

Glebe Land

Scope

The diocese's glebe land consists of approximately 4,000 acres of tenanted bare land estate, including one complete farm, and several leased commercial properties.

Key Activities

The Property Department has oversight of the glebe land with the assistance of Andrew Granger & Co, a company that manages the Glebe and rentals. Potential opportunities for diocese renewable projects would need to be considered case-by-case on the existing glebe land. Construction of a solar farm on a 40 acre glebe site, is planned to start in spring 2024. The diocese will not receive the carbon credits for this renewable energy generation.

Diocesan Office

Scope

The energy use in our owned office and conference centre, St Martins House Conference Centre, and nearby hotel, St Martins Lodge, Leicester.

Notes

St Martins House Conference Centre has been awarded the Silver Eco Church Award Certificate (25/08/2023) and the St Martins House Conference Centre and Lodge, a 2023 ECOsmart (by Greengage) Silver Award, due to the efforts of the diocese team.

St Martins House and Conference Centre is a mix of old and modern parts. The core dates from 1540 and is Grade 2 listed. Many parts of the building are poorly insulated. The conference centre has Air Conditioning (AC), covering around half of the building, and gas boilers provide heating and Domestic Hot Water on site. Solar PV is being explored for suitable roofs.

Our St Martins Lodge Grade 2 listed hotel was originally a Georgian Townhouse. It was fully refurbished with 28 hotel rooms. Gas boilers provide the heating and Domestic Hot Water. As of October 2023, there are discussions ongoing with the City's senior planners concerning placing 'solar trees' around the property and car park,

Both properties, St Martins House Conference Centre, and St Martins Lodge would provide good 'Near-Net Zero demonstrator' projects to encourage, inspire and educate others to undertake similar initiatives.

The steps to achieve this are:

- Plan for a deep retrofit early in the Net Zero programme of activities to provide the following benefits:
 - i. The completed building can act as an exemplar demonstration project of new technologies to conference centre guests and visitors across the diocese
 - ii. Reputational and revenue benefits by attracting guest to a Net Zero conference centre and hotel
 - iii. The emissions for the buildings can be reduced to close to zero
 - iv. For the diocese to set an example by leadership at a key building, and help with Hearts and Minds
- Procure and commission an experienced low-carbon consultancy to carry out an outline and then detailed design and costings for the retrofit.
- Review the widely recognised Passivhaus Standard or <u>Passivhaus EnerPHit standard</u>, which are some of the highest standards possible for buildings. The costs for achieving these standards are higher than those to meet regular Building Standards, however, this gap is narrowing, and energy costs would be significantly reduced.

Key Activities

Procure & commission low-Review and carbon consultancy compare costed **Review funding Commission project** Delivery of selected to carry out outline options for Church options for each team to scope the solution then detailed House energy deep selected solution option options & costings retrofit for retrofit

Key Activities	Owner	' 24	' 25	'2 6	'27	'28	'2 9	' 30
Procure and commission experienced low-carbon consultancy to carry out outline then detailed options and costings for the retrofit	Property		*					
Review and compare costed options for St Martins Conference Centre and St Martins Lodge for energy deep retrofit	Property		*					
Review funding options for each option	Property		*					
Commission project team to scope the selected solution	Property		*					
Delivery of selected solution	Property			*	*			

Estimated costs and funding opportunities

This plan assumes a total cost of £2.2m for St Martins Conference Centre and St Martins Lodge (including 3% inflation, 10% Project Management, 20% VAT). This number will need to be confirmed with options appraisals and cost plans by technical consultants or contractors.

Funding might come from the following sources:

- NCI (National Church Institutions) funding
- Existing annual renewals and repairs budget
- Diocesan funding although this is limited

Work Related Travel

Scope

All work-related travel for diocesan staff (and expenses claimed on diocesan business), and staff in schools and parishes. This section of the plan focusses only on diocesan staff and St Martins House.

The 2030 target does not include staff commuting, parishioner or school travel. However, these are areas in which the diocese can try to influence. As they are outside of scope, they are not covered in this plan.

Key Activities

Promote the Energy Saving Trust Sustainable Travel Hierarchy. Encourage its use for making travel decisions, considering the greenest mile is the mile not travelled.	Install additional EV chargers when required (Church House has one already)			Deve			nmend re poli		hool	
Key Activities	Own	er	'24	'25	'26	'27	'28	'29	(30	

Owner	24	25	20	21	28	29	50
HR, IT &	*	*	*	*	*	*	*
Facilities							
HR, IT &	*	*	*	*			
Facilities							
DBE	*	*					
HR							
	HR, IT & Facilities HR, IT & Facilities DBE	FacilitiesHR, IT &FacilitiesDBE	HR, IT & * * Facilities * * HR, IT & * * Facilities * * DBE * *	HR, IT & Facilities**HR, IT & Facilities**DBE**	HR, IT & Facilities****HR, IT & Facilities****DBE****	HR, IT & Facilities* ** ** ** ** ** ** *HR, IT & Facilities* ** ** ** 	HR, IT & Facilities* * <t< td=""></t<>

Estimated costs & funding opportunities

No costs have been included for these activities. It is assumed that they can be funded through existing budgets.

Carbon Offsetting 2030

Scope

Reductions in energy consumption will be prioritised first and after this, the installation of on-site renewable energy generation on suitable buildings, whilst all sites should switch to renewable energy tariffs.

In line with the Routemap, no action on carbon offsetting will be taken until the 2029 Carbon Footprint Report is issued. An early move to offsetting could divert attention and funds from reducing emissions; also it is impossible to know with sufficient certainty how costly and accessible offsetting options will be in 2029-30.

Key Activities

In 2029, research and preparation should be made by the Diocese Board of Finance, for purchasing offsets in the following year, 2030. From 2025, the CofE will be providing a Parish Buying approved supplier list for carbon offsets.

As time progresses towards 2030, the costs, opportunities and certification structure in the carbon offset market will change, therefore, what is relevant in the market now, may not be towards the end of the decade.

The Routemap states that by 2030, a diocese should offset less than 10% of the baseline carbon emissions, annually.

Estimated costs

At current prices, carbon offsetting is estimated to cost £22/tonne in 2030. Based on a reduction of 90% emissions by 2030, the residual carbon is estimated to be circa 1350 tonnes. Carbon offsets would therefore cost an estimated £30,000 pa assuming the required reductions in emissions are achieved.

Communications Plan

Please note, excerpts from another diocese's draft Comms Plan is available in the appendices.

Scope

Communication, engagement and leadership should happen at all levels and must emphasise that we all have a part to play to deliver Net Zero Carbon, and that positive change is achievable. All levels of leadership should ensure they take up training opportunities and remain informed of the challenges and solutions.

Key Activities

Key Activities	Owner	'24	' 25	'2 6	'27	'28	'2 9	' 30
Develop a communication strategy to churches and schools	Comms &	*						
	Engagement							
Create a Routemap to Net Zero Carbon by 2030 Communications Strategy	Comms &	*						
	Eng.							
Encourage churches to register for Eco Church and progress through award levels	Comms &	*	*	*				
	Eng.							
Encourage churches to complete the Energy Footprint Tool each year	Comms &	*	*	*	*	*	*	*
	Eng.							
Encourage churches to switch to 100% renewable electricity and "green" gas	Comms &	*	*	*	*	*	*	*
	Eng.							
Encourage churches to switch to LED lighting	Comms &	*	*	*	*	*	*	*
	Eng.							
Encourage the top 20% of churches, in terms of energy use, to work towards being	Comms &	*	*	*	*	*	*	*
carbon net zero by 2030.	Eng.							
Tell stories of carbon reduction initiatives (e.g. PV panels, heat pumps etc.) and any	Comms &	*	*	*	*	*	*	*
benefits such as cost reductions that churches might have achieved.	Eng.							
Campaigns over the year to raise awareness of our environmental responsibility	Comms &	*	*	*	*	*	*	*
	Eng.							
Clear communication regarding the transparency of funding approaches demonstrating	Comms &	*	*	*	*	*	*	*
the DBF's commitment to the continued funding of mission	Eng.							

Training

Key Activities

PLAN AWARENESS TRAINING Plan online Carbon Awareness training programme



LEADERSHIP TRAINING

Incorporate online Carbon Awareness training into IME2*

DELIVER TRAINING

Deliver online Carbon Awareness & skills-gap training across the organisation

*Initial Ministerial Education 2, i.e. curacy training

Notes

Individuals have a different understanding and perceptions of Net Zero, decarbonisation and sustainability, and training can be an effective tool to educate and help people feel informed, involved and inspired. There are many levels of optimism in achieving Net Zero, and training can help to encourage people involved in the diocese to take steps to start journey, regardless of whether they feel they can personally make a difference or whether they feel that the targets are realistic.

Diocese-wide training is a powerful tool to encourage and empower individuals to act. Lack of training and knowledge can act as a barrier to action. Training and inspired cumulative actions of many people across the organisation can have significant impact in building the momentum of a centrally managed programme. Trained individuals and teams may go on to manage and create decarbonisation initiatives and bring decarbonisation decisions into many aspects of their working and personal lives. An online training programme can be low-cost to deliver and also inspire low-cost 'behavioural change' activity, such as eliminating energy use. In order for decarbonisation to occur across the many diocesan stakeholders, there needs to be a shared understanding of what the climate crisis comprises, and what action needs to be taken. This therefore necessitates training for clergy and other church leaders (lay ministers, Wardens & PCCs) as well as diocesan staff.

Carbon Literacy training

The CofE central team recommend the online Carbon Literacy Project (<u>https://carbonliteracy.com</u>) that can be offered to clergy and parish staff, church leaders and diocesan staff, to provide a broad basis of understanding for the diocese to move forward as a whole. Accredited and nationally recognised, it will cost the diocese nothing.

It is recommended that all relevant individuals are trained as soon as possible, and certainly by the end of 2025. This is to embed foundation knowledge early in the programme so that it can make an impact. It is recommended that the training is repeated periodically to provide the opportunity for individuals to refresh and build on their knowledge (as most individuals do not absorb all required knowledge from a single training course). The training may also be updated, and it is important that this is available to all. It is also recommended that feedback is requested from all individuals following training courses, so that improvements can be made to future sessions.

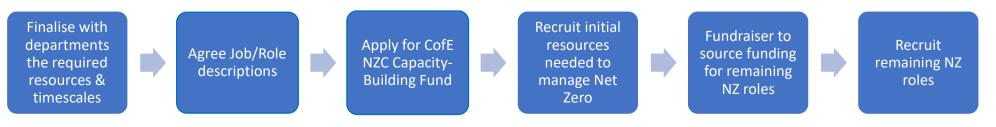
The training can be managed by the Net Zero Programme Manager or other designated member, and delivered internally. This arrangement can be amended to fit the availability of suitable individuals.

Capacity

Scope

This section looks at the additional capacity that will be needed to support the programme over and above the day-to-day workload of the respective teams. The national funding is broken down into triennia. Multiple bids will therefore need to be prepared. This section does not include estimates of resources that will be needed to manage the potential large number of retrofit projects that will arise if significant funding is obtained. It is assumed that such project management provision will be incorporated in any funding bids for works. We will be working with two other dioceses in the region to share key resources and the opportunity for close working and shared learning.

Key Activities



Key Activities	Owner	'24	' 25	'2 6	'27	'28	'29	' 30
Finalise with departments the required resources & timescales	Net Zero lead	*						
Agree Job/Role descriptions	Net Zero lead	*						
Apply for CofE NZC Capacity- Building Fund	Net Zero lead	*						
Recruit initial resources needed to manage Net Zero	Net Zero lead	*						
Fundraiser to source funding for remaining NZ roles	Net Zero lead	*						
Recruit remaining NZ roles	Net Zero lead	*	*					

Gap Analysis of Resources

The following tables identify the gaps in human resources required to deliver Net Zero for each of the diocesan teams:

Team	Capacity Role needed FTE (£/yr) (£/yr) Yearly Costs to DBF - incl. Salary, Inflation, NIC & Pens								& Pension		Totals (£) 2024-2030	
					2024	2025	2026	2027	2028	2029	2030	
	Inflation multiplier (3% PA) >				1.03	1.06	1.09	1.13	1.16	1.19	1.23	
Programme level	Programme Manager (programme-wide) - Share with adjacent diocese	0.40	£ 55,800	£ 22,320	£ 11,160	£ 23,679	£ 24,390	£ 25,121	£ 25,875	£ 26,651	£ 27,451	£ 164,327
	NIC (13.8% over £9,100) + Pension (10%) + £13k Office O/H				£ 14,400	£ 17,380	£ 17,549	£ 17,723	£ 17,902	£ 18,087	£ 18,277	£ 121,319
	Fundraiser (Programme-wide)	0.50	£ 37,500	£ 18,750	£ 9,375	£ 19,892	£ 20,489	£ 21,103	£ 21,736	£ 22,388	£ 23,060	£ 138,044
	NIC (13.8% over £9,100) + Pension (10%) + £13k Office O/H				£ 7,475	£ 16,478	£ 16,620	£ 16,767	£ 16,917	£ 17,073	£ 17,233	£ 108,564
	Alternative: Action Planning (https://actionplanning.co.uk)											
Parish Energy Advisory Team	Project Manager	0.60	£ 40,000	£ 24,000	£ 12,000	£ 25,462	£ 26,225	£ 27,012	£ 27,823	£ 28,657	£ 29,517	£ 176,696
	NIC (13.8% over £9,100) + Pension (10%) + £13k Office O/H				£ 8,100	£ 17,804	£ 17,986	£ 18,173	£ 18,366	£ 18,565	£ 18,769	£ 117,763
	Heating, Energy & Renewable Advisor	0.60	£ 37,900	£ 22,740	£ 11,370	£ 24,125	£ 24,849	£ 25,594	£ 26,362	£ 27,153	£ 27,967	£ 167,420
	NIC (13.8% over £9,100) + Pension (10%) + £13k Office O/H				£ 7,950	£ 17,486	£ 17,658	£ 17,836	£ 18,018	£ 18,207	£ 18,400	£ 115,555
	Project Administrator	0.60	£ 24,000	£ 14,400	£ 7,200	£ 15,277	£ 15,735	£ 16,207	£ 16,694	£ 17,194	£ 17,710	£ 106,018
	NIC (13.8% over £9,100) + Pension (10%) + £13k Office O/H				£ 6,958	£ 15,380	£ 15,489	£ 15,602	£ 15,717	£ 15,836	£ 15,959	£ 100,942
Property Department	Project Manager	0.60	£ 37,900	£ 22,740	£ 11,370	£ 24,125	£ 24,849	£ 25,594	£ 26,362	£ 27,153	£ 27,967	£ 167,420
	NIC (13.8% over £9,100) + Pension (10%) + £13k Office O/H				£ 7,950	£ 17,486	£ 17,658	£ 17,836	£ 18,018	£ 18,207	£ 18,400	£ 115,555
Education Department	Project Manager	0.60	£ 37,900	£ 22,740	£ 11,370	£ 24,125	£ 24,849	£ 25,594	£ 26,362	£ 27,153	£ 27,967	£ 167,420
	NIC (13.8% over £9,100) + Pension (10%) + £13k Office O/H				£ 7,950	£ 17,486	£ 17,658	£ 17,836	£ 18,018	£ 18,207	£ 18,400	£ 115,555
TOTAL CAPACITY COST					£134.630	£276.185	£282.004	£287.998	£294.171	£300.530	£307.080	£ 1,882,597

Assumptions [Value]

All role costs are halved in 2024 due to time needed to recruit the roles

All roles include a flat rate of £13,000 per year for Office Overheads

All yearly salary costs are uplifted with 3% annual inflation

All other roles - yearly costs include 10% Pensions contribution (Diocese of Leicester rate)

All roles include 13.8% National Insurance Contributions over the £9,100 threshold

Salary rates will need to be checked against market rates at the time of recruitment.

Notes – Resource Assumptions

A programme level Programme Manager is required to manage, coordinate and track the entire programme. This individual also manages the Net Zero Working Group and its reporting. This role could be shared with an adjacent diocese.

A programme level fundraiser is required to understand all programme fundraising requirements, coordinate across diocese teams, source appropriate funding options and prepare the applications (with assistance from diocesan teams).

For additional assistance with fundraising, the company Action Planning (<u>https://actionplanning.co.uk</u>) could be considered to complement the Fundraiser role.

The Parish Energy Advisory Team is required to handle the most challenging aspect of diocesan decarbonisation, the churches and halls. The team of three should sit in the DAC and will help PCCs with guidance, building energy audits, project management support and project/contract administration.

The Education and Property departments both stated that they would require a part-time resource to manage projects when the pipeline of decarbonisation work starts. These requirements and their timing should be discussed further with the department Heads.

It is assumed that these all the roles (with the exception of the Programme Manager who ideally starts by April-May 2023) would start approximately half way through 2024, following successful funding applications and recruitment processes. The above table can then be amended for 2024.

Investment Summary

Based on the average estimates and works phased evenly over all years, the following summarises the investment estimated to be needed. Cost estimates will be refined as surveys and quotes are undertaken, and initial local and national projects progress, so should be treated as indicative at this stage.

								Yearly Costs - Incl. VAT, Inflation, PM Costs															
Emissions Area		timate Base st per asset	Number of assets	Total Investment (£) excl. inflation, VAT, PM Costs	(£) - Investment per year AT, (£) - excl. inflation, VAT, PM Costs		2024 (Planning year)			2025		2026		2027		2028		2029		2030		PROGRAMME TOTALS (£)	
					Ir	nflation multiplier >		1.03		1.06		1.09		1.13		1.16		1.19		1.23			
Schools (VA) - UK Government PSDS grants	£	210,000	4	£ 840,000	£	140,000	£	-	£	196,054	£	201,936	£	207,994	£	214,234	£	220,661	£	227,281	£	1,268,160	
Schools (VA) - Diocese PSDS contribution (20%)	£	52,000	4	£ 208,000	£	34,667	£	-	£	48,547	£	50,003	£	51,503	£	53,048	£	54,640	£	56,279	£	314,020	
Churches/church halls	£	30,000	306	£ 9,180,000	£	1,530,000	£	-	£	2,142,594	£	2,206,871	£	2,273,078	£	2,341,270	£	2,411,508	£	2,483,853	£	13,859,174	
Clergy Housing	£	50,000	157	£ 7,850,000	£	1,308,333	£	-	£	1,832,174	£	1,887,140	£	1,943,754	£	2,002,066	£	2,062,128	£	2,123,992	£	11,851,254	
Diocesan office / Conference Centre & hotel	£	750,000	2	£ 1,500,000	£	750,000	£	-	£	-	£	1,081,800	£	1,114,254	£	-	£	-	£	-	£	2,196,053	
Work Related Travel	£	-		£ -	£	-	£	-	£	-	£	-	£	-	£	-	£	-	£	-	£	-	
Training	£	-		£ -	£	-	£	-	£	-	£	-	£	-	£	-	£	-	£	-	£	-	
Capacity Building 2024-2030							£	134,630	£	276,185	£	282,004	£	287,998	£	294,171	£	300,530	£	307,080	£	1,882,597	
TOTALS							£	134,630	£	4,495,554	£	5,709,754	£	5,878,580	£	4,904,790	£	5,049,467	£	5,198,485	£	31,371,259	

Assumptions

For demonstration purposes, costs have been spread equally over the 6 years 2025-2030. As the programme develops, the actual spend profile can be updates in a Cost Plan.

Schools - using an average base cost of £262k per school from Diocese of Guildford's 41 no. 2022 Heat Decarbonisation Plans.

Church/halls - £30,000 average per church is based on discussions with DACs, case studies and estimating that a small Heat Pump system may cost around £20-40k (and assuming that most churches will not be suitable for heat pumps).

Clergy Housing - £50,000 average per house was agreed with the Property Manager. A report by the CofE Pensions Board estimated £40k per house to progress to NZ.

Diocesan Office (St Martins House & Lodge) - this is a high level estimate allowance of £750k per site, that will required professional concultancy to confirm.

Project Management consultancy costs have been applied to all costs at 10% of investment values

VAT has been applied at 20% (some technologies/interventions will attract lower VAT bands)

Inflation has been applied at 3% per annum

Cost estimates will be refined as the programme develops and costs are known.

Funding Sources

The order of magnitude of investment required is significant.

Investment for schools is primarily the responsibility of the UK Government through its grant funding programmes (Low Carbon Skills Fund and Public Sector Decarbonisation Scheme). The current funding programmes are competitive and heavily oversubscribed and require a level of recipient match funding (upwards from 12.5%).

Whilst it is appropriate that some diocesan investment be made into this important programme this can only represent a very small proportion of the total investment required.

Some Parochial Church Councils (PCCs) have funds that could be invested although this is likely to be limited.

The national programme has £190m to invest over the period to support dioceses with their programmes. Divided amongst 42 dioceses this will represent a small part of the total investment. This funding will be used to build capacity and to lever in additional investment. There will be a separate national investment

for cathedrals.

It is clear from the above that a significant amount of additional fundraising will be required. This will include local and national grant funders and appeals to those in the church and beyond.

This plan assumes that all responsible bodies will choose to migrate to green energy tariffs as soon as feasible. At the present time these are not the cheapest tariffs available. Change will therefore be difficult with tight budgets.

Governance

A Net Zero Working Group should be formed with senior representatives.

That Working Group will be expanded once additional capacity has been recruited to involve additional key individuals who are actively working on Net Zero. The role of the Working Group is to oversee the progress of the programme. It will also be responsible for reporting progress and recommending investment decisions to Bishop's Council/Diocesan Synod. The Net Zero Working Group will be chaired by the Net Zero Programme Manager once recruited.

A cathedral representative will be invited to attend the diocesan Net Zero Working Group.

Key Performance Indicators (KPIs)

The headline indicator will be the total carbon footprint of the diocese, measured against the 2021 baseline. This will be broken down into the various contributory elements, including the emissions reductions attributed to delivering projects, and the impact of annual grid decarbonisation reflected in the UK Government grid conversion factors. This measure is a "lag" indicator i.e. it takes some time for the measure to be produced. The national reporting is available late each year for the previous year.

The lag is further exacerbated by the additional delay between completion of carbon reduction projects and the outcomes being reflected in the carbon footprint. A project completed say in year 1 will not show a full year benefit until year 2 and this will not be reported until late in year 3. For this reason, the Programme Manager and Net Zero team will need to develop a set of "lead" indicators.

These additional measures will need to reflect the following:

- The accuracy of data collection e.g. the level of estimation versus actual data
- The progress of project delivery against the total number of projects required within each element of the programme
- The cumulative carbon reduction anticipated from projects.

There will also need to be a set of financial measures for example showing average costs of projects, funding breakdown etc., and the Programme Manager may wish to introduce KPIs across aspects of the programme.

Risk Management

A programme of work of this complexity would be challenging in its own right. In addition there is some uncertainty about capacity to plan the activities and considerable uncertainty about where the bulk of the funding will come from.

The Net Zero Programme Manager, once appointed, will be responsible for creating and maintaining a detailed Risk Register. The key risks as currently identified are included in the table below.

Key Risk	Level	Owner	Mitigation								
Insufficient capacity to develop	High	Net Zero Lead	Bid for national funding for capacity.								
the programme of activity			Alignment of existing capacity where feasible								
Insufficient funding to undertake	High	Net Zero Lead	This plan which identifies likely costs and potential funding sources								
the full programme			Local and national pilot projects to refine costs								
			• Potential work frameworks or shared tendering to minimise costs of works								
			Bids to national programme and other funders for groups of projects								
			• Maximising investment impact by starting with high-impact and investment, or behavioural change interventions								
Insufficient funding within programme timescales for schools	High	DBE	• Lobby national government to prioritise Church of England schools or to increase investment available								
Insufficient contractor capacity to carry out required works	High	Net Zero Lead	• Review opportunities in the contractor market for increased capacity, including looking at regional or national companies and working closely with other diocese.								
Insufficient infrastructure especially in rural areas	High	Net Zero Lead	• Lobby local or national government through National programme to work on the infrastructure gap								
Insufficient local knowledge or experience	Medium	Net Zero Lead	Learning from other dioceses especially through pilot projects								

Version history

Version	Date	Author
V1	31 st October 2023	Tristan Oliver - Craig Partnership Ltd
V2	6 th November	Tristan Oliver - Craig Partnership Ltd
V2.1	7 th February 2024	Jonathan Kerry
V2.2	8 th February 2024	Jonathan Kerry
FINAL	21 st March 2024	Jonathan Kerry

Appendices Index

- Appendix 1 Net Zero Programme Cost Estimates
- Appendix 2 Diocese of Leicester Baseline 2021 Emissions (CofE)
- Appendix 3 CofE Routemap to Net Zero Carbon Milestone Actions
- Appendix 4 Abbreviations
- Appendix 5 Background reading
- Appendix 6 Communication Plan example excerpts (from another diocese)
- Appendix 7 Offsetting notes